

ENTRACK ENTERPRISE

ENTRACK Enterprise is an online cloud portal through which customers get routinely customized reports consisting of dashboards summarizing the actual consumption recorded on Smart Meters. It is designed for Big Corporations for maximum data available to save millions monthly. We train our clients to use this portal to monitor their real-time consumption. Through any Internet Browser, each site's data can be seen with different filters available.

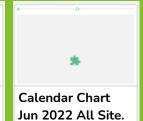




CUSTOMIZEDDASHBOARDS















SUMMARY

Total SM Units CM

462,260

Total SM Units Today

2375.53

Total Outage Today

5:30

Total Sites

78

FILTERED DATA







DEEP ANALYSIS

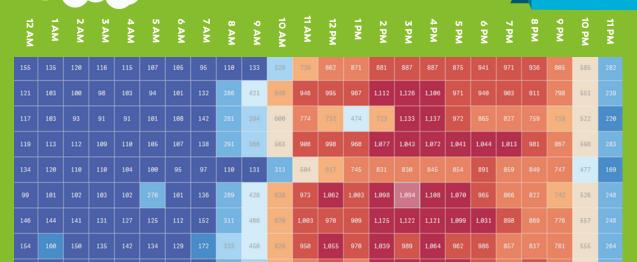
kWh Units Analysis





March 2022

kWh Consumption HEATMAP





22.5% 77.5%

OFF PEAK & PEAK UNITS

9000 0 1-6 2-6 3-6 4-6 5-6 6-6 7-6 8-6 9-6 10-6 11-6 12-6 13-6 14-6 15-6 16-6 17-6 18-6 19-6 20-6 21-6 22-6 23-6 24-6 25-6 26-6 27-6 28-6 29-6 30-8

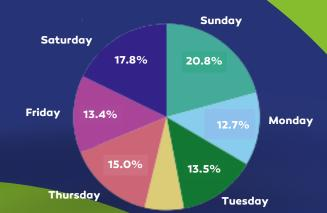




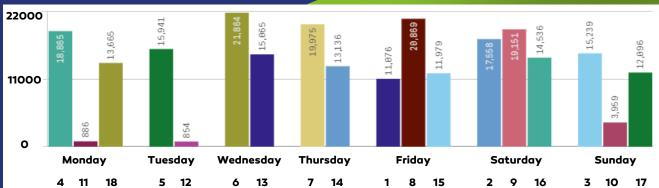


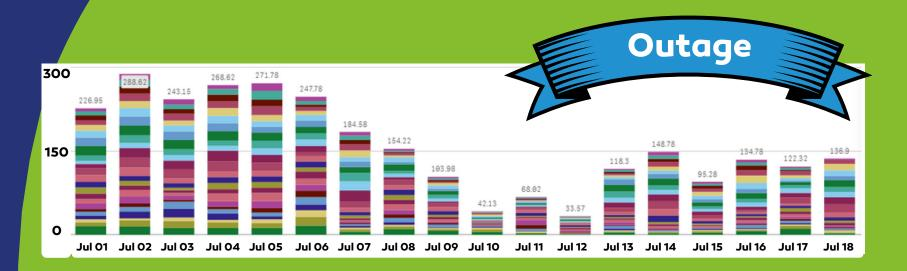
Monthly Consumption by

WEEKDAYS

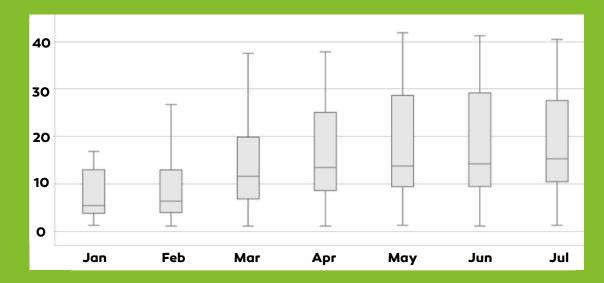


Wednesday













Calendar Chart

FEATURES



Subscribe to ENTRACK reports or the complete dashboard for scheduled PDF delivery routinely.





Can be accessed through any Internet Browser









WHY **ENTERPRISE?**

All Data Available **Shadow Bill** Analysis

Customized Charts

Deep Analysis 7 types of **Filtrations** available

Designed for Large Organization

Comparative **Analysis**